Product data sheet Characteristics

XS612B1PAM12

inductive sensor XS6 M12 - L62mm - brass - Sn4mm - 12..48VDC - M12





Main

Range of product	OsiSense XS	
Series name	General purpose	
Sensor type	Inductive proximity sensor	
Device application	Mobile equipment	
Sensor name	XS6	
Sensor design	Cylindrical M12	
Size	62 mm	
Body type	Fixed	
Detector flush mounting acceptance	Flush mountable	
Material	Metal	
Type of output signal	Discrete	
Wiring technique	3-wire	
[Sn] nominal sensing distance	4 mm	
Discrete output function	1 NO	
Output circuit type	DC	
Discrete output type	PNP	
Electrical connection	Male connector M12 4 pins	
[Us] rated supply voltage	1248 V DC with reverse polarity protection	
Switching capacity in mA	<= 200 mA DC with overload and short-circuit protection	
IP degree of protection	IP67 conforming to IEC 60529 IP69K conforming to DIN 40050	

Complementary

Complementary		7
Thread type	M12 x 1	t de
Detection face	Frontal	
Front material	PPS	Ę
Enclosure material	Nickel plated brass	

Operating zone	03.2 mm
Differential travel	115% of Sr
Status LED	1 LED (yellow) for output state
Supply voltage limits	1058 V DC
Switching frequency	<= 2500 Hz
Voltage drop	<= 2 V, closed state
Current consumption	<= 10 mA (no-load)
Delay first up	<= 10 ms
Delay response	<= 0.2 ms
Delay recovery	<= 0.2 ms
Marking	CE
Threaded length	42 mm
Length	62 mm
Product weight	0.02 kg

Environment

Product certifications	CSA	
	UL	
	E2	
Ambient air temperature for operation	-2570 °C	
Ambient air temperature for storage	-4085 °C	
Vibration resistance	25 gn, amplitude: +/- 2 mm (f = 1055 Hz) conforming to IEC 60068-2-6	
Shock resistance	50 gn (duration = 11 ms) conforming to IEC 60068-2-27	

Offer Sustainability

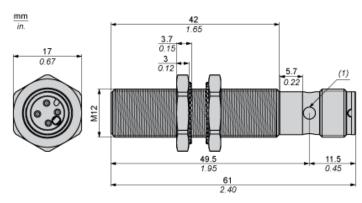
Sustainable offer status	Green Premium product	
RoHS (date code: YYWW)	Compliant - since 0805 - Schneider Electric declaration of conformity Schneider Electric declaration of conformity	
REACh	Reference not containing SVHC above the threshold Reference not containing SVHC above the threshold	
Product environmental profile	Available End of Life Information	
Product end of life instructions	Available	

Contractual warranty

	
Warranty period	18 months

XS612B1PAM12

Dimensions

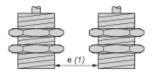


Product data sheet Mounting and Clearance

XS612B1PAM12

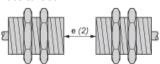
Minimum Mounting Distances

Side by side

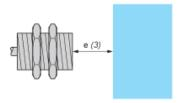


e (1) ≥ 8 mm/0.31 in.

Face to face



e (2) ≥ 48 mm/1.89 in. Facing a metal object



e (3) ≥ 12 mm/0.47 in.

Product data sheet Connections and Schema

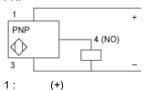
XS612B1PAM12

Wiring Schemes

M12 connector



PNP



- (+) Not connected 2:
- 3 : 4 : (-) NO Output