

DESCRIPTION

Crux 3 cabinet is the wall mount bracket of the barpa range of cabinets. The best way to get the most of this cabinet is with barpa accessories, you should get them separately. Perfect for versatile solutions as small networks.

APPLICABLE STANDARDS

- ANSI/EIA RS-310-D; IEC 60297-2;
- DIN 41494 Parte 1 and 7.









SPECIFICATIONS

Material	SPCC Cold Rolled Steel; Mounting profile: 1.2mm; Others 1.0mm		
Loading Capacity (kg)	30		
Color	Black (RAL9004)		
Earth connection	Yes		
Product Family	Series Crux		

FEATURES

Already	mounted	

Cable entry on both of top cover and bottom panel

Opening direction of door can be changed, turning angle of front door is over 180 degrees

Glass front door

Wall mounted panel, convenience for installation, locked from inside with screw, avoiding to be stolen or accidentally dropped

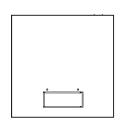
10" standard installation with pre-installation of ventilation


ORDER INFORMATION

		Product			Package		
Code	U	Width (mm)	Length (mm)	Height (mm)	Dimensions (mm)	Weight (kg)	EAN
82361080000	8	300	300	411	360x360x470	8.5	5608445014122

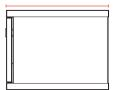


TECHNICAL DRAWING (mm)

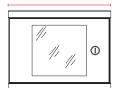




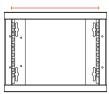
DEPTH: 300

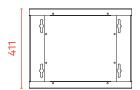


WIDTH: 300



236.4





116.5

86.5

